SET LAUFEN PRO S

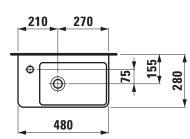
Small washbasin Pack with furniture, space saving siphon and all mounting accessories 86296.5

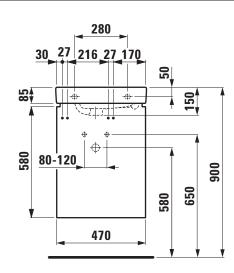


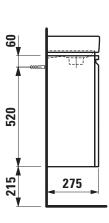
TECHNICAL DA	ТА		
Order no.	86296.5 - small washbasin with vanity unit	Mounting information	The walls installed on must meet the require-
Certified to	Small washbasin – EN 31		ments of the furniture in terms of weight and
Dimensions (WxHxD)	480 x 685 x 280 mm		the supplied fastening elements. If this cannot
Inside dimensions			be guaranteed another method of installation
of the basin	355 x 225 mm		needs to be chosen. For example with feet.
Specification	Washbasin:	Colours ceramic	000 – White
	Always to be fixed to the wall.	Colours furniture	463 – White matt
	Charge 104 – 1 tap hole left		475 – White glossy
	Furniture:	SPECIFICATION TEX	Т
	Body/Front – MDF board with PVC foil	LAUFEN PRO S Small washbasin Pack with furniture, space saving	
	Integrated handle in the front	siphon and all mounting accessories	
	1 door	Small washbasin: sanitary ceramic, EN 31,	
	1 shelf (adjustable)	dimensions (WxD) 480 x 280 mm, angular, 1 tap hole left	
	1 shelf right, side open	Special feature: overflow channel glazed	
Weight	26,0 kg	Vanity unit: Body - MDF board with PVC foil, Integrated handle in the	
Accessories excl.	Feet (2 pieces), aluminium, order no. 48310.4	front, 1 door, 1 shelf (adjustable), 1 shelf right, side open	
Mounting acc. incl.	Mounting set M10 x 140 mm, order no. 89988.2	dimensions (WxHxD) 470 x 605 x 275 mm	
	Installation tape, order no. 89299.2	Space saving siphon: EU version, DN 32	
	Installation set for furniture, order no. 49120.6,	Further options / accessories: bathtubs, furniture	
	49114.0	Order no. 86296.5 – w	ashbasin with vanity unit
	Space saving siphon DN 32 (EU),		

TECHNICAL DRAWINGS / S 1 : 20

order no. 89424.0







L众UFEN